
PHILADELPHIA, PA

±400 SF AVAILABLE FOR LEASE PHILADELPHIA MSA







get in touch.

SHANE HART

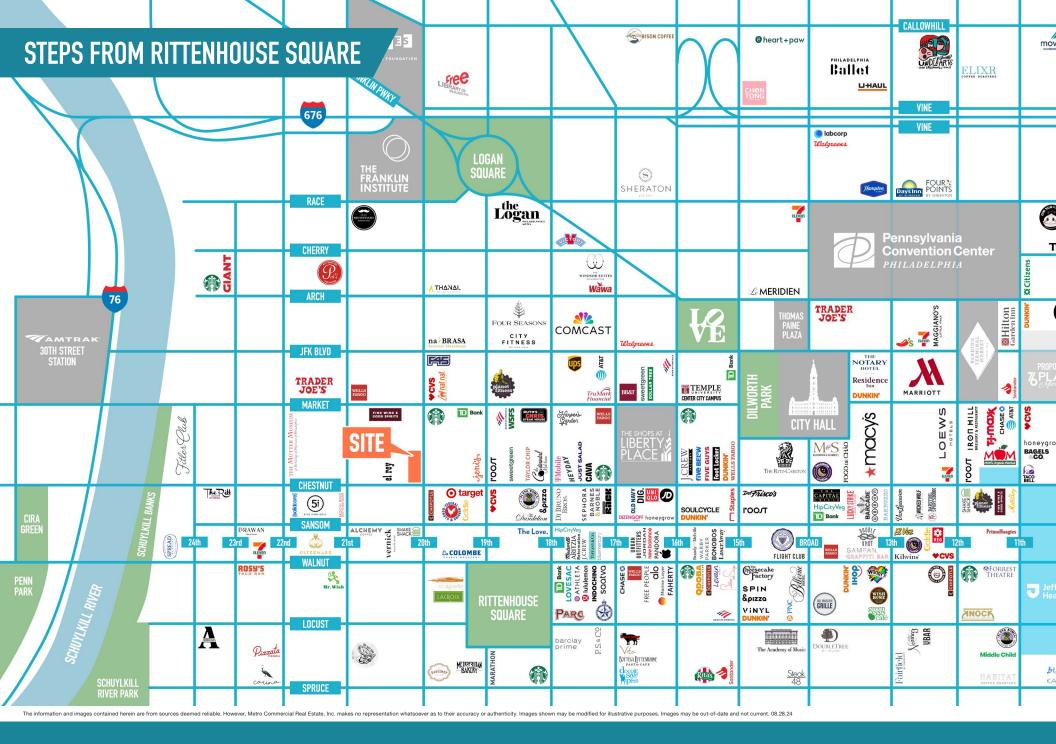
office 215.893.0300 direct 215.282.0151 shart@metrocommercial.com

MICHAEL GORMAN

office 215.893.0300 direct 215.282.0152 mgorman@metrocommercial.com







PHILADELPHIA, PA



IDEAL FOR F&B OR SERVICE

SCHWEIGER DERMATOLOGYGROUP























CHESTNUT





































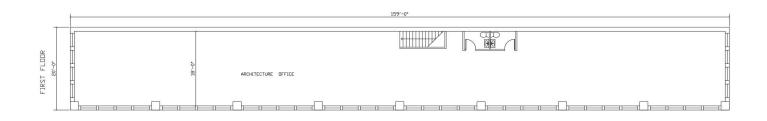





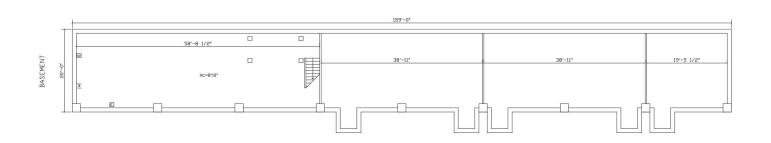


The information and images contained herein are from sources deemed reliable. However, Metro Commercial Real Estate, Inc. makes no representation whatsoever as to their accuracy or authenticity. Images shown may be modified for illustrative purposes. Images may be out-of-date and not current. 08.28.24

SITE PLAN







The information and images contained herein are from sources deemed reliable. However, Metro Commercial Real Estate, Inc. makes no representation whatsoever as to their accuracy or authenticity. Images shown may be modified for illustrative purposes. Images may be out-of-date and not current. 08.28.24



PROPERTY PHOTOS





The information and images contained herein are from sources deemed reliable. However, Metro Commercial Real Estate, Inc. makes no representation whatsoever as to their accuracy or authenticity. Images shown may be modified for illustrative purposes. Images may be out-of-date and not current. 08.28.24

