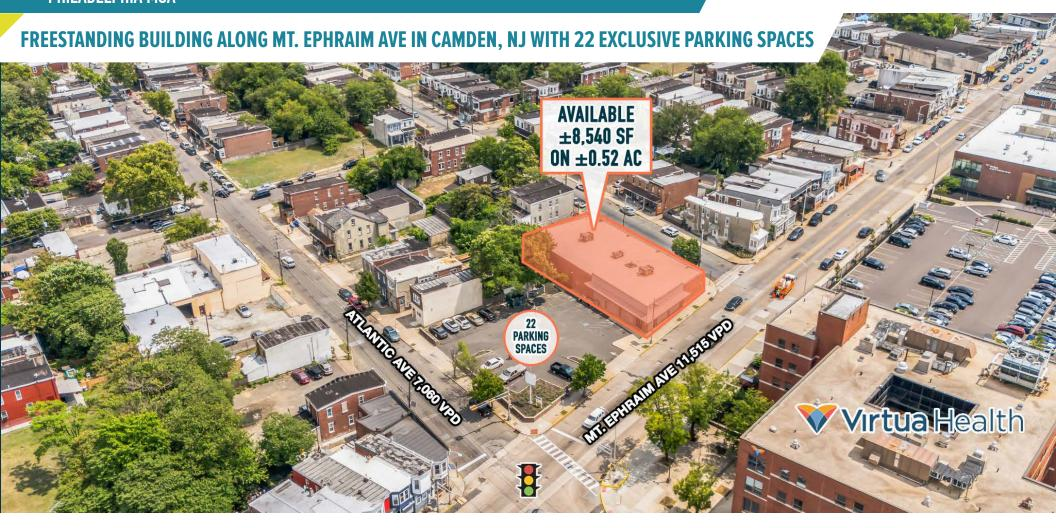
CAMDEN, NJ

1426 MT. EPHRAIM AVE

±8,540 SF AVAILABLE FOR LEASE PHILADELPHIA MSA



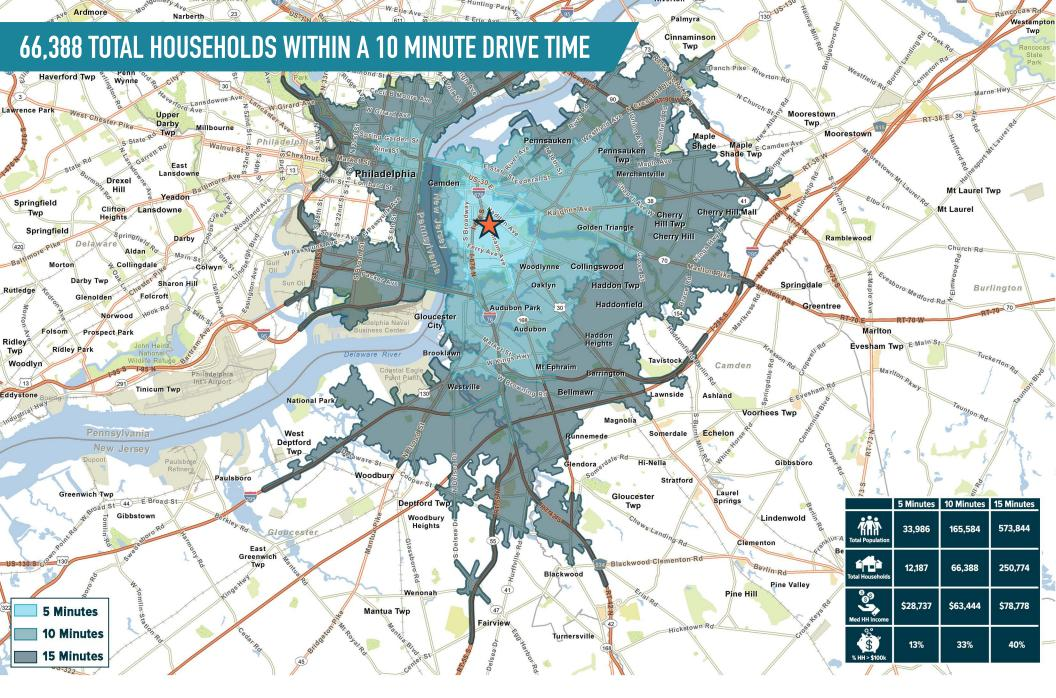




get in touch.

JONATHAN SPOERL

office 215.893.0300 direct 215.282.0157 jspoerl@metrocommercial.com



The information and images contained herein are from sources deemed reliable. However, Metro Commercial Real Estate, Inc. makes no representation whatsoever as to their accuracy or authenticity. Images shown may be modified for illustrative purposes. Images may be out-of-date and not current. 09.1



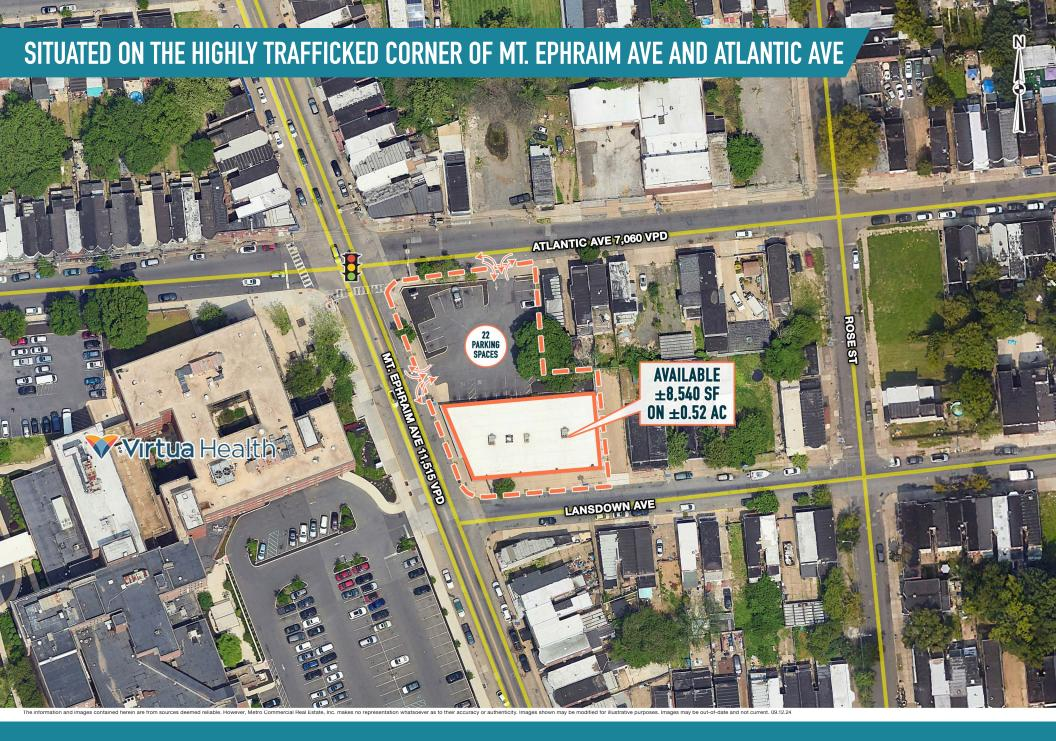




The information and images contained herein are from sources deemed reliable. However, Metro Commercial Real Estate, Inc. makes no representation whatsoever as to their accuracy or authenticity. Images shown may be modified for illustrative purposes. Images may be out-of-date and not current. 09











SITE PLAN



The information and images contained herein are from sources deemed reliable. However, Metro Commercial Real Estate, Inc. makes no representation whatsoever as to their accuracy or authenticity. Images shown may be modified for illustrative purposes. Images may be out-of-date and not current. 09.12.24





PROPERTY PHOTOS







The information and images contained herein are from sources deemed reliable. However, Metro Commercial Real Estate, inc. makes no representation whatsoever as to their accuracy or authenticity. Images shown may be modified for illustrative purposes. Images may be out-of-date and not current. 09.12.2



