ACME COMMONS BORDENTOWN, NJ

282 DUNNS MILL ROAD

±4,750 SF AVAILABLE FOR LEASE; GLA: 83,700 SF

PHILADELPHIA MSA



CONVENIENTLY LOCATED OFF ROUTE 130 EXIT (57B) OF I-295 AND RIGHT OFF EXIT 7 OF NJ TURNPIKE





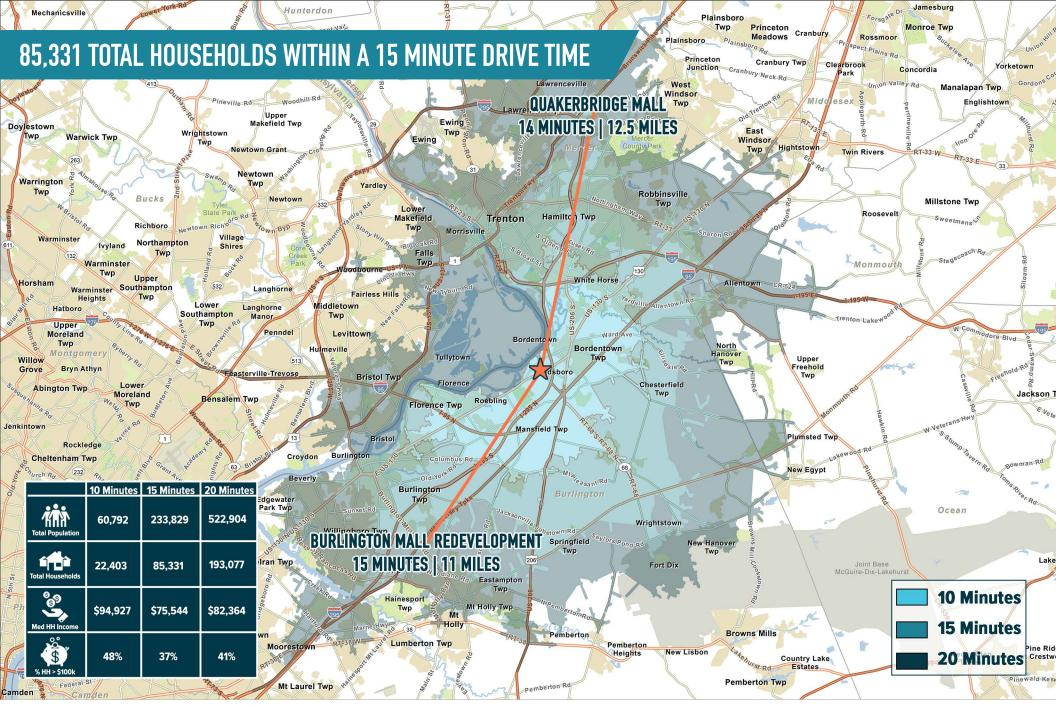
get in touch.

BRENDAN MULLIGAN

 office 610.825.5222 direct 610.260.2688 bmulligan@metrocommercial.com

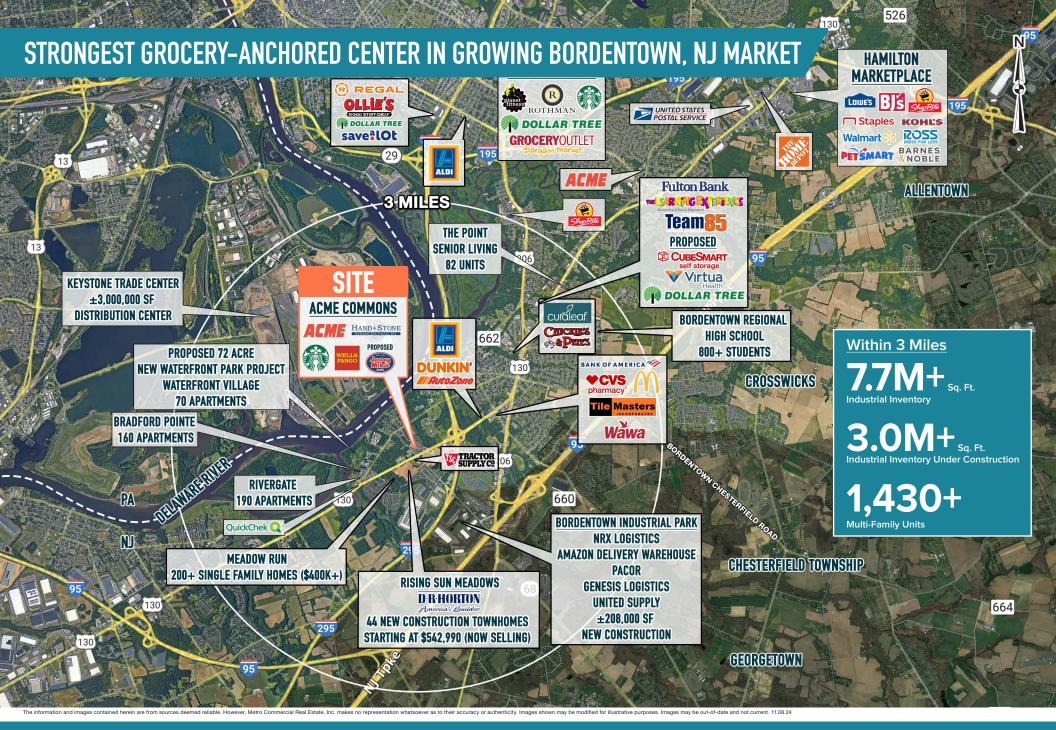
JOE DOUGHERTY

F office 610.825.5222 direct 610.260.2670 jdougherty@metrocommercial.com



The information and images contained herein are from sources deemed reliable. However, Metro Commercial Real Estate, Inc. makes no representation whatsoever as to their accuracy or authenticity. Images shown may be modified for illustrative purposes. Images may be out-of-date and not current. 11.08.24



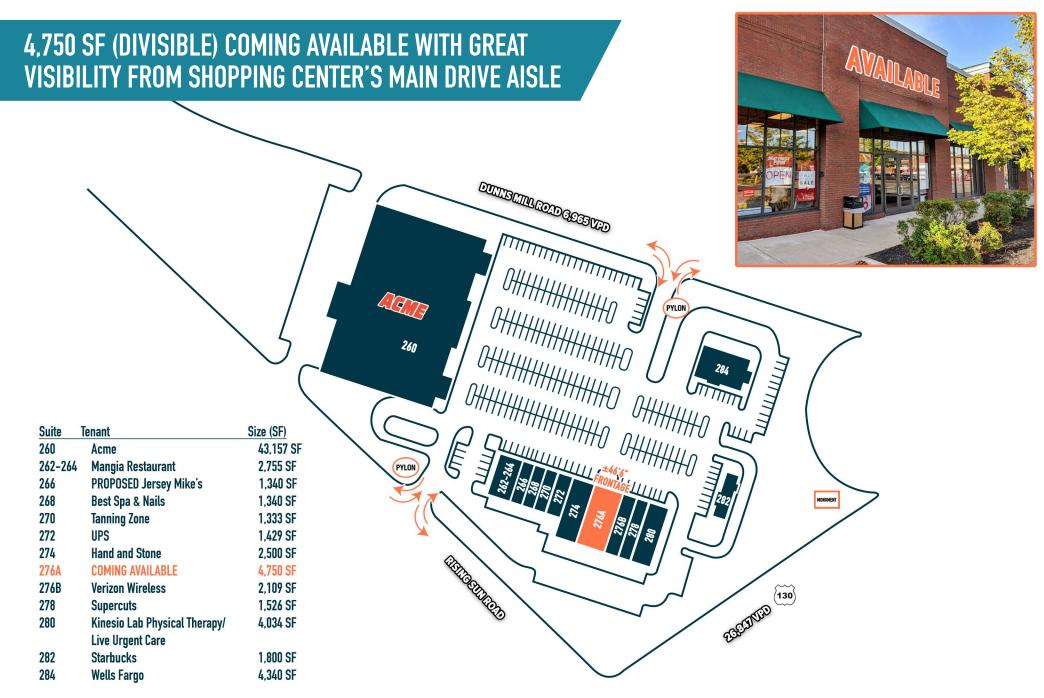




OVER 1 MILLION ANNUAL VISITORS







ion and images contained herein are from sources deemed reliable. However, Metro Commercial Heal Estate, Inc. makes no representation whatsoever as to their accuracy or authenticity. Images shown may be modified for illustrative purposes. Images may be out-of-date and not current. 11.08

