


-HIGHLIGHTS-



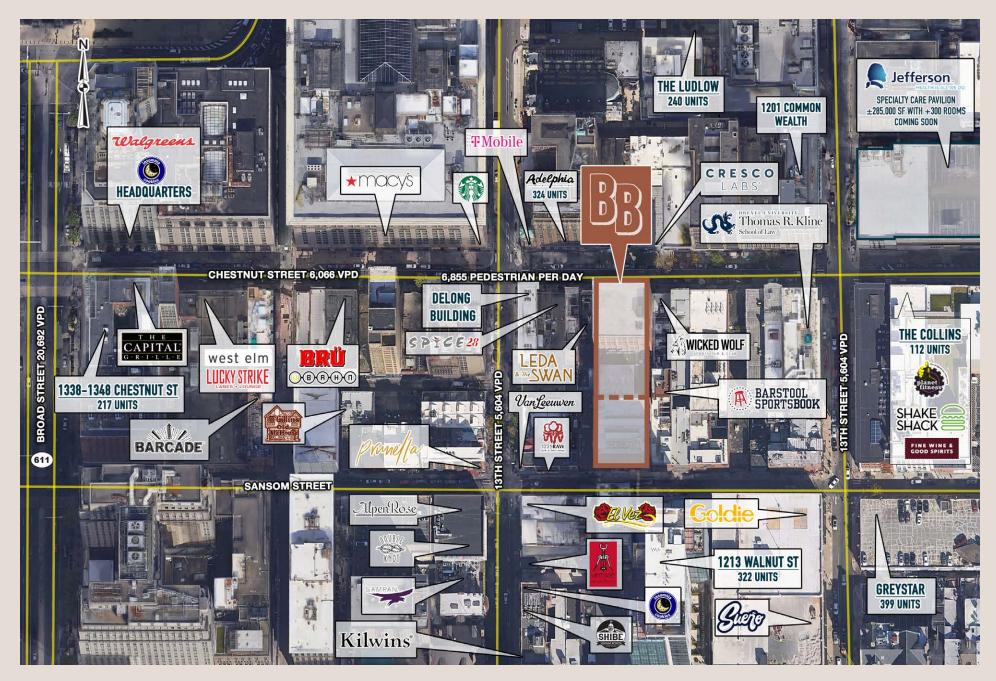
- 75' of frontage in the heart of Midtown Village Retail & Restaurant Corridor
- Close Proximity to 462,000
 SF Jefferson Specialty Care
 Pavilion Development
- 17,234 Average Daily Pedestrians









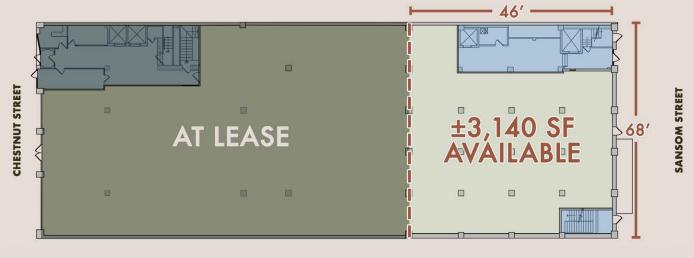






FIRST FLOOR





*FRONTING SANSOM STREET RESTAURANT SPACE





BIDDLE BUILDING

1218 CHESTNUT STREET PHILADEPHIA | PA



CONTACT

SCOTT BENSON

office 215.893.0300 direct 215.282.0158 sbenson@metrocommercial.com

SHANE HART

office 856.866.1900 direct 856.222.0151 shart@metrocommercial.com

MetroCommercial.com