

Children's Hospital of Philadelphia

The Morgan Center for Research and Innovation

660 Schuylkill Avenue, Philadelphia, PA

±6,412 SF Ground Floor Restaurant

Available for Lease

Leased by:



Iryna Iryk

Office 215.893.0300

Direct 215.282.0156

iiryk@metrocommercial.com

Michael Gorman

Office 215.893.0300

Direct 215.282.0152

mgorman@metrocommercial.com



Estimated Delivery Q3 2025

One of a kind restaurant opportunity on the ground floor of The Children's Hospital of Philadelphia's newest research center



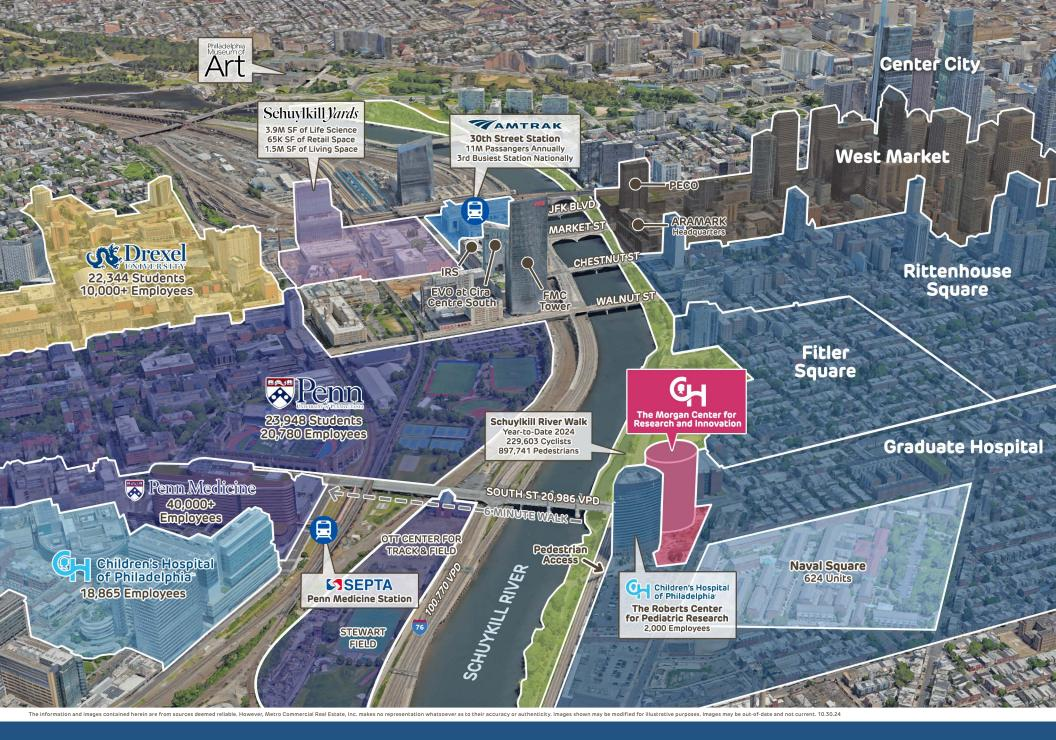
Great visibility and easy access from highly trafficked South Street Bridge

Located in the booming **Graduate Hospital** neighborhood

80,381

Population within a 1 Mile Radius



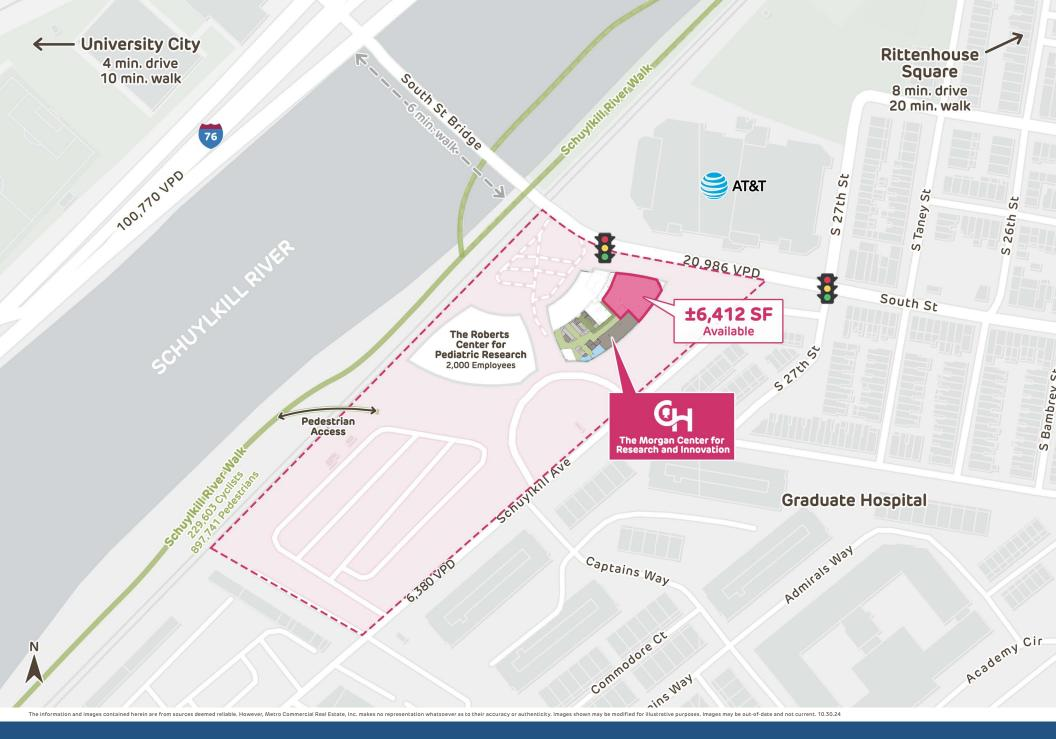


The Morgan Center for Research and Innovation 660 Schuylkill Avenue, Philadelphia, PA















The information and images contained herein are from sources deemed reliable. However, Metro Commercial Real Estate, inc. makes no representation whatsoever as to their accuracy or authenticity. Images shown may be modified for illustrative purposes. Images may be out-of-date and not current. 10.30



Property Renderings



The information and images contained herein are from sources deemed reliable. However, Metro Commercial Real Estate, Inc., makes no representation what soever as to their accuracy or authenticity. Images shown may be modified for illustrative purposes. Images may be out-of-date and not current. 10.30.2



Progress Photos









The information and images contained herein are from sources deemed reliable. However, Metro Commercial Real Estate, Inc. makes no representation whatsoever as to their accuracy or authenticity, Images shown may be modified for illustrative purposes. Images may be out-of-date and not current. 10.30.



Demographics

Ersi® 2024



80,381
Population (1 Mile Radius)



ıs)

Average Household Income



31.2 Median Age



165,200Daytime Population



118,898 Employees (1 Mile Radius)



\$556,427 Average Home Value



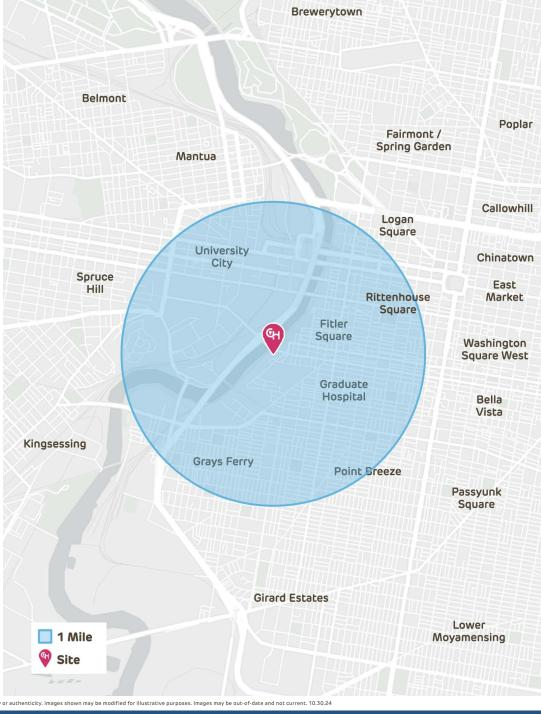
1.85%

Population Growth (2010-2020)



4,852

Open Business (1 Mile Radius)



The information and images contained herein are from sources deemed reliable. However, Metro Commercial Real Estate, Inc. makes no representation whatsoever as to their accuracy or authenticity. Images shown may be modified for illustrative purposes. Images may be out-of-date and not current. 10.



