PHILADELPHIA, PA 3745 ARAMINGO AVENUE

FULLY LEASED







get in touch.

JONATHAN SPOERL

office 215.893.0300 direct 215.282.0157 jspoerl@metrocommercial.com

SCOTT BENSON

office 215.893.0300 direct 215.282.0158 sbenson@metrocommercial.com

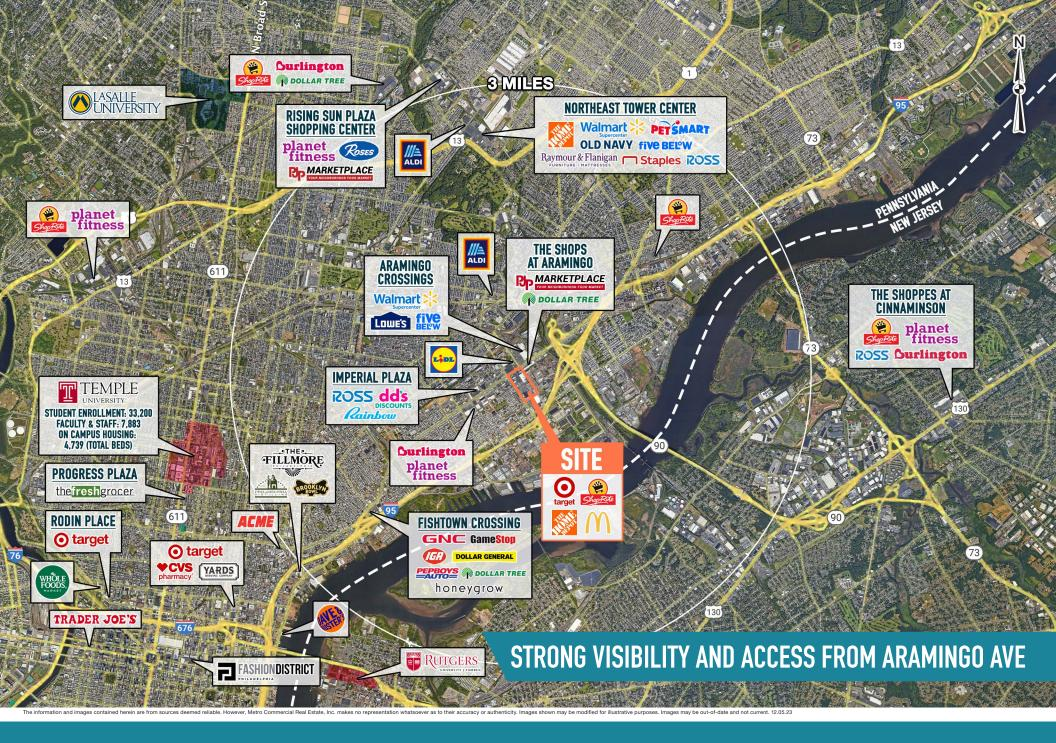
MetroCommercial.com | PLYMOUTH MEETING, PA | MOUNT LAUREL, NJ | MIAMI, FL | PHILADELPHIA, PA







MetroCommercial.com

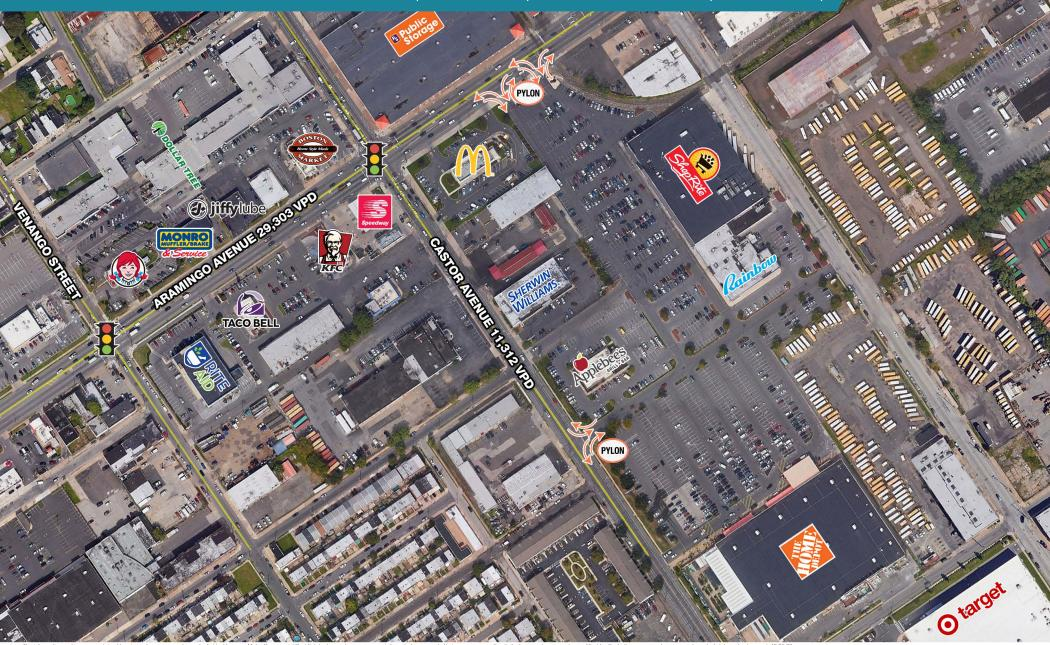


PHILADELPHIA, PA 3745 ARAMINGO AVENUE



MetroCommercial.com

STRONG TRAFFIC COUNTS ON ARAMINGO (29,303 VPD) AND CASTOR AVE (11,312 VPD)

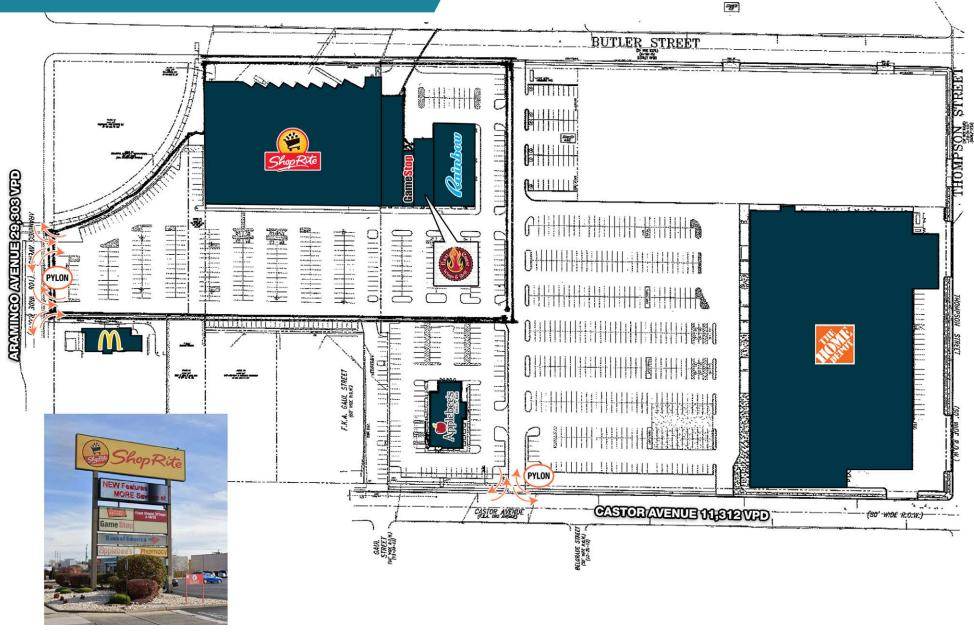






MetroCommercial.com

PYLON SIGNAGE DIRECTLY ON ARAMINGO AVE



The information and images contained herein are from sources deemed reliable. However, Metro Commercial Real Estate, Inc. makes no representation whatsoever as to their accuracy or authenticity. Images shown may be modified for illustrative purposes. Images may be out-of-date and not current. 12.05.23

PHILADELPHIA, PA 3745 ARAMINGO AVENUE

